# REPORT ON ACTION PLAN FOR CLEAN-UP OF POLLUTED STRETCH OF GOMAI RIVER

**JUNE, 2019** 

# **CONTENTS**

JOMAI	RIVER (Lonkhede to Shahada)	3
1.1	Executive Summary of Action Plan Restoration of Water Quality of Gomai River	3
1.2	Background	9
1.3	Status of Sewage Domestic Generation and Treatment	11
1.4	Drains out-falling into River Gomai	12
1.5	Status of Water Quality	13
1.6	Status of Ground Water Quality	15
1.7	Status of Industrial Effluent Generation and Treatment	17
1.8	Waste Management	18
1.8	.1 Solid Waste Management	18
1.8	.2 Bio-medical waste Management	19
1.8	.3 E-Waste management	19
1.8	.4 Hazardous Waste Management	20
1.9	Dream Project of Government of Maharashtra (GOM), Namami Chandrabhaga	21
1.10	Involvement of Civil Society/Creation of awareness	23
1.11	Greenery Development Plan of Forest Department, Government of Maharashtra	30
1.12	Plan for Restoration of Water Quality	33
1.13 State	Budget Estimates & Pooling of Resources from Local Bodies, State Pollution Control Boar Government & Central Government Error! Bookmark not defi	
1.14	Proposed plans for maintaining e-flow	34
	LIST OF TABLES	
Γable 1	Introduction of river stretch	10
Γable 2	Domestic sewage aspects on the river stretch	11
Γable 3	Water Quality for Gomai River	14
	Water Quality Index for 156 locations (surface water & ground water) during Januar	
Γable 5	Ground water quality at	16

Table 6 Particulars of Industries situated in Dhule District	17
Table 7 Highly Polluting Industries as on 31/3/2018.	18
Table 8 Status of Waste Management in Dhule	20
Table 9 Time Bound Action Plan for Gomai River	33
Table 10 Timelines for Implementation of Restoration Plan	35
<u>LIST OF FIGURES</u>	
Figure 1 Stretch of Gomai River	9
Figure 2 Map Showing Stretch of Gomai River	10
Figure 3 Map Showing NWMP Station across the stretch of Gomai River	13

# **GOMAI RIVER (Lonkhede to Shahada)**

# 1.1 Executive Summary of Action Plan Restoration of Water Quality of Gomai River

Sr.	Description of Item		Details			
No.						
1.	Name of the identified polluted river and its tributaries	:	Lonkhede to Shahada			
2.	Is river is perennial and total length of the	:	Non- perennial			
	polluted river		Length- 7 Km			
3.	Revised priority as per Jan. to Dec.2018 Analysis results	:	Priority V			
4.	No of drains contributing to pollution and names of major drains	:		luent coming from Shahda idth: 10 m. Depth: 5.0 ft		
5.	Major Towns on the banks of the river with	:	Local Body	Population		
	population		Shahada	25,973		
6.	a. Sewage generation & Treatment in MLD	:	Total Sewage generation	n- 2 MLD		
			Total Sewage Treatment	t- Nil		
	b. Total no. of existing STPs and proposed STPs with total capacities in MLD	:	No STP provided			
	c. Gaps in sewage treatment in MLD and no. of towns not having STPs	:	2 MLD			
7.	Major industrial estates located with total	•	There is no any la	rge/medium scale water		
, ,	no. of industries	-	polluting industry along the river stretch.			
	a. Total water consumption and total	:	-			
	industrial effluent generation in MLD	_				
	b. No. of industries having captive ETPs	-	-			
	and their treatment capacity in MLD  c. No of CETP's and their treatment		_			
	capacity	•	-			
	d. Gaps in treatment of industrial effluent	:	-			
	Waste Management	:				
8.	a. Solid Waste Generation & processing	:	<ul> <li>Shahada</li> </ul>			
			Solid waste generation-	10 MT/day,		
			Treatment – Nil			
			MSW generated in S	Shahada is disposed by		
			dumping.			
	b. Biomedical Waste Generation &	:	Dhule District:			
	treatment		Total Biomedical waste	generated: 485 kg/day.		
			Total Biomedical waste	treated: 485 kg/day		
	c. E-Waste Management Generation &	:	E-waste generated by in	ndustries is sent to MPCB		

	treatment		authorized E-waste reprocessor
	d. Hazardous waste Management	:	• Dhule District: There are 29 Hazardous waste generating industries in Jalgaon. These industries generated about 460.47 MT Hazardous waste in year 2017-18.  The HW from Dhule district is scientifically
			disposed through Maharashtra Enviro Power Ltd., MIDC Ranjangaon, Dist. Pune.
			CHWTSDF capacity – Landfill – 60000 MT/A, Incineration – 3 TPA.
9.	Action plan includes mainly covering aspect such as (Proposal for utilization of sewage, ground water recharging or rain water harvesting, measures for regulating ground water use, protection and management of flood plain zone, maintaining minimum E-flows and water shed management, plantation on both sides of the river, setting up of biodiversity parks etc., as per Hon'ble NGT Orders dated 20.09.2018 and 19.12.2018)	:	<ul> <li>RRC has already requested to Water Resource Dept, GoM for maintaining minimum E-flows and water shed management, plantation on both sides of the river, setting up of biodiversity parks.</li> <li>Water resource department, GoM has prepared integrated State Water Plan, which includes recycling of Treated sewage.</li> <li>MPCB - Action plan for Utilization of Treated Sewage has been submitted to CPCB.</li> </ul>
10.	Min. and Max. required time period for implementation of action plans		Max : 2 years
11.	Total estimated budget in crores towards implementation of proposed action plans with break-up (e.g. No. of STPs, capacity, total cost; No of CETPs, total capacity, Cost towards interception and diversion of sewage/effluent to STPs/CETPs etc.,)	÷	Maharashtra Pollution Control Boards has also reserved Rs. 461.42 Cr. for preparation of action plan for abetment & Control of pollution of river water due to sewage & solid waste disposal from B & C Municipal Councils (342Nos of Urban Local Bodies.), Nagar Panchyat & Gram Panchayat. The said funds will be used for DPR preparation, development of infrastructure for sewage collection & treatment & development of infrastructure for Solid Waste Management. The DPR preparation & implementation of the same will be completed by year 2022 (i.e in next 3 years).
12.	Whether 'River Rejuvenation Committee (RRC) constituted by the State Govt./UT Administration and If so, Date of constitution of 'RRC'.	:	River Rejuvenation Committee (RRC) constituted as per the Maharashtra Government G.R. issued by the Environment Dept, GoM vide No. NGT 2018/PC-2/TC-3 dtd.13.12.2018.

12	D		1 W-to-Domestin and CoM
13.	Responsible Organisation (s) for	:	1. Water Resource Department, GoM
	implementation of proposed action plans		2. Urban Development Department
1			3. Shahada Municipal Council
14.	Expected deliverables w r to achieving		1. To achieve 100% sewage collection and
17.		•	
	Goals		treatment
			2. To achieve 100% MSW collection,
			transportation and treatment.
			3. To achieve river water quality of Bathing
			1
			standards by 2020.
			4. Augmentation of River Flow and restoration of
			water quality-2022
15.	Initiatives taken by Govt. of Maharashtra	•	• Maharashtra Government through it's forest
15.	and MPCB.	•	
	and MFCD.		department has announced The Plantation
			Program in 2016 with the aim of planting 2
			crore & planted 2.82 crore saplings. Forest
			Department has set the target of plantation of
			4Crore, 13Crore and 33Crore saplings under
			the mission of 50Crore plantation which shall
			be accomplished in the three consecutive years
			viz. 2017, 2018 and 2019.
			• GOM, announced 'Namami Chandrabhaga
			,
			Abhiyan' in year 2016. It is an initiative taken
			to revive and rejuvenate the river
			Chandrabhaga and to restore its historic glory.
			Government of Maharashtra has prepared a
			comprehensive plan for cleaning of the river on
			the lines of 'Namami Gange'. The aim of the
			mission is to make the Chandrabhaga river
			pollution free and conserve its purity and
			sanctity up to year 2022.
			MPC Board will provide financial & technical
			assistance to villages in next three years to
			comply with sewage & waste management.
1			MPC Board has issued Direction to the local
1			
1			bodies to make 25% budgetary
1			provision for scientific treatment and disposal
1			of Sewage and Solid Waste.
1			Accordingly, Municipal Corporations have
1			passed resolution in their General Body
1			*
			meeting and reserved the funds.
			These funds are reserved and made mandatory
1			to utilise for preparation of DPR, establishing
1			treatment facility, O & M of treatment facility
1			etc. The review of the same is taken from time
			to time by the Board.
			• MPC Board has issued directions to 18

	<ul> <li>Municipal Corporations to penalize to the tune of 1paisa/litre of sewage generation under 'Polluter pays principle'.</li> <li>MPC Board has issued directions to noncomplying CETPs to penalize to the tune of 2 paisa/litre for remediation &amp; upgradation to comply with the consented standards.</li> </ul>
Budget Estimates & Pooling of Resources from Local Bodies, State Pollution Control Board, State Government & Central Government	<ul> <li>Maharashtra Government has already received proposal of Rs. 1104.54Cr. Under State River Conservation Program &amp; form this amount State Government will provide necessary funds in next 3 years i.e. by 2022 for Sewage management</li> <li>The Maharashtra Pollution Control Boards has also reserved Rs. 461.42Cr. for preparation of action plan for abetment &amp; Control of Pollution of River Water due to sewage &amp; solid waste disposal from B &amp; C Municipal Councils (342Nos of Urban Local Bodies.), Nagar Panchyat &amp; Gram Panchayat for reducing polluted stretches in compliance with Hon'ble NGT, principal bench directions w.r.t. "More River Stretches are now Critically Polluted". The said funds will be used for DPR preparation, development of infrastructure for sewage collection &amp; treatment &amp; development of infrastructure for Solid Waste Management. The DPR preparation &amp; implementation of the same will be completed by year 2022 (i.e in next 3 years).</li> <li>The Maharashtra Government through Urban Development Department has approved DPR of all 388 Urban Local Bodies for Solid Waste Management. The funds for the same amounting to Rs. 2560.0Cr has been already approved by Government &amp; the said DPRs will be implemented &amp; Solid Waste Management issues will be resolved by December'2019.</li> </ul>

#### Preamble -

In the matter of OA No. 673 of 2018-"More river stretches are critically polluted now: CPCB", the Hon'ble NGT has passed order dated 20.09.2018 for constitution of River Rejuvenation Committee (RRC) and Special Environment Surveillance Task Force (SESTF). The report

comprises 351 polluted river stretches in India out of which 53 polluted river stretches are in Maharashtra. In the state, 9 polluted stretches in priority I & 6 polluted stretches in priority II. It has been mandated to prepare Action Plan for River Stretches and make them pollution free. In compliance of the orders of the Hon'ble NGT, the State Government has constituted RRC.

River Rejuvenation Committee (RRC) constituted as per the Maharashtra Government G.R. issued by the Environment Dept, GoM vide No. NGT 2018/PC-2/TC-3 dtd.13.12.2018 with 5 members under the guidance of Principal Secretary for preparation of action plans and to monitor the implementation of these action plans. The members of RRC are as mentioned under:

- 1. Commissioner / Director, Directorate of Municipal Administration
- 2. Chief Executive Officer Maharashtra Industrial Development Corporation
- 3. Director (Environment)
- 4. Director (Industries)
- 5. Member Secretary Maharashtra Pollution Control Boards- Member & Co-ordinator of RRC

Further State Government also constituted District Level Special Task Force comprising of the following:

- 1. Representative of District Collector
- 2. Representative of District Superintendent of Police
- 3. Representative of Regional Officer, MPCB
- 4. Representative of the District Judge of the concerned District

#### **Meetings of the RRC Committee:**

- ➤ 1<sup>st</sup> Meeting of River Rejuvenation Committee (RRC) convened on 14.12.2018.

  RRC reviewed draft action plans of polluted river stretches of Priority I prepared by Maharashtra PCB. It was decided by the all the committee members, to take review of local bodies and accordingly to communicate the outcomes of the meeting to the Hon'ble NGT, Principal Bench. Maharashtra PCB submitted nine draft action plans of polluted river stretches of Priority I to CPCB along with minutes of 1<sup>st</sup> meeting of RRC and submitted progress report of polluted river stretches to Hon'ble NGT on 15.12.2018
- ➤ 2<sup>nd</sup> Meeting of River Rejuvenation Committee (RRC) convened on 09.01.2019.

  RRC reviewed draft action plans of polluted river stretches of Priority II prepared by Maharashtra PCB. It was decided in the meeting to add in the draft action plans funding details like source, name of scheme, timeline etc for proposed STPs by concern local bodies.

- ➤ 3rd Meeting of River Rejuvenation Committee (RRC) convened on 23.01.2019. RRC reviewed and finalised draft action plans of polluted river stretches of Priority I, II, III, IV and V prepared by Maharashtra PCB. RRC also decided to call the local bodies and review the timelines proposed in action plans from time to time.
- Maharashtra PCB submitted 53 draft action plans of polluted river stretches of Priority I, II, III, IV and V to CPCB along with minutes of 2<sup>nd</sup> & 3<sup>rd</sup> meeting of RRC and submitted progress report of polluted river stretches to Hon'ble NGT on 31.01.2019.
- ➤ CPCB Task Team on Polluted River Stretches called MPCB to give presentation on Action Plan for Priority-I & II polluted river stretches on 12.02.2019. Accordingly, the presentations were reviewed by Task team & few improvements in the action plan were suggested.
- ▶ 4th Meeting of River Rejuvenation Committee (RRC) held on 16/02/2019 & it was decided to communicate with Water Resource Department to maintain e-flow in the rivers of Maharashtra adopting good irrigation practices, protection & management of flood plain zone (FPZ), rain water harvesting, ground water charging, planation on both sides of river, Setting up of biodiversity parks on flood plains by removing encroachments and Urban Development department communicated to take necessary steps to provide adequate funds to urban local bodies for installation of sewage treatment & MSW processing facilities in a time bound manner so as to comply with the Hon'ble NGT.
- ➤ 5<sup>th</sup> Meeting of River Rejuvenation Committee (RRC) held on 25/06/2019. It was decided that Director Environment will communicate with Water Resource Department and Urban Development Department regarding provision of funds in time bound manner for installation of STPs & MSWM facilities. RRC reviewed and approved Action Plans for restoration of polluted river stretches in priority III, IV & V.

#### Achievable goal:

The objective/goal of the action plan is that the quality of river water should meet with the required value as given under:-

Quality Parameter	Standard to be achieved		
BOD	3.0 mg/l.		
Dissolved Oxygen (DO)	More than 5.0 mg/l.		

Faecal Coliform	Less than 500 MPN/100ml.

## 1.2 Background

The Gomai River is a tributary of the Tapi River. It originates in the Satpura Mountain Range and merges with the Tapi River around 2 km east of Prakasha. The Gomai River itself has many small tributary rivers, including the Susri River (passing by Sultanpur), the Tipria River (passing by Mandane), the Umri River, and the Sukhi River.



Figure 1 Stretch of Gomai River

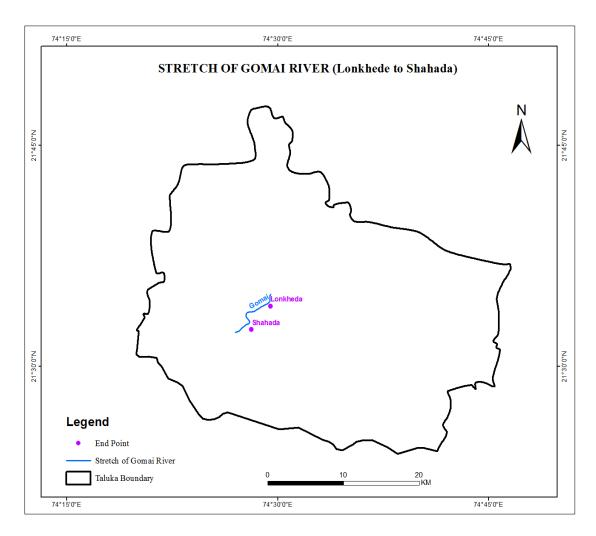


Figure 2 Map Showing Stretch of Gomai River

The river stretch extends from Lonkhede to Shahada. The length of this stretch is 7 km. Shahada is situated on the banks of the river. The population along this stretch is 25,973 as per 2011 Census.

The current status of the river as per the monthly sampling conducted between January to December 2018 reveals that water quality of the river falls in Priority IV i.e. max BOD 6 mg/l.

**Table 1 Introduction of river stretch** 

	THE TAIL OUR COUNTY OF THE COUNTY							
Sr. No.	Description of item	Details						
1	Approx. length of stretch	7 Km						
2	Major Towns located on the bank along with Population	Local BodyPopulationShahada25,973						
3	Stretch of River Perennial or Non Perennial	Non-perennial.						
4	Current status of polluted river stretch (Jan – Dec 2018)	Priority-V						

#### 1.3 Status of Sewage Domestic Generation and Treatment

The volume of wastewater generated by domestic and commercial sources in Shahada city has increased with population, urbanization, improved living conditions, and economic development of the city. Near about 4540.86 CMD of domestic sewage is generated from villages located near Gomai River stretch. The volume of sewage generated finally meets river Gomai without any treatment provided.

Table 2 Domestic sewage aspects on the river stretch

		mestic sewage aspects on the river stretch
Sr.	Particular	Remarks
No.		
1	Proposal for utilization of sewage	<ul> <li>Water resource department, GoM has prepared integrated State Water Plan, which includes recycling of Treated sewage.</li> <li>MPCB has submitted Action plan for Utilization of Treated Sewage to CPCB, in which it is mandated to utilize treated sewage for different class of users like Thermal Power Plants, Industrial Units, Construction activities, non-potable municipal uses, Agriculture-Irrigation, etc. depending on its availability.</li> <li>The Infrastructure Projects are mandated by MPCB to recycle 60% of treated sewage for secondary use by providing duel pipeline.</li> <li>The Local Bodies will be encouraged to reuse treated sewage for various purposes including to Thermal Power Plants wherever possible. e.g. Koradi TPS is receiving 100 MLD of treated sewage from Nagpur city.</li> </ul>
2	STP sludge management	STP sludge is disinfected and used as manure.
3	Proposal for ground water recharging/rain water harvesting	<ul> <li>The EC has mandated rainwater harvesting for projects above 20,000 Sq.m.</li> <li>G.S.D.A. is engaged in the development and management of groundwater resources in the State through various schemes. The main aim is to provide safe and potable drinking water to the community.</li> <li>The G.S.D.A. is engaged, in the exploration, development and augmentation of groundwater resources in the State through various schemes. This mainly includes, drilling of bore wells/tube wells under Rural Water Supply Programme, rendering technical guidance under minor irrigation programme by locating suitable dug well sites, strengthening of groundwater sources by water conservation measures, artificial recharge projects for induced groundwater, specific studies related to the periodic status of groundwater</li> </ul>

		availability, protecting the existing groundwater resources through technical assistance under Groundwater Act etc.
4	Adopting good irrigation practices	Agriculture Department, GoM & Water Resource Department, GoM is requested for implementation.
5	Protection and management of Flood Plain Zones (FPZ)	Water Resource Department, GoM is requested for implementation.
6	Plantation on both sides of the river	Water Resource Department, GoM is requested for implementation.
7	Setting up of biodiversity parks on flood plains by removing encroachment	Water Resource Department, GoM is requested for implementation.

# 1.4 Drains out-falling into River Gomai

There is one drain flowing through Shahada Municipal Council area carrying domestic untreated sewage.

#### 1.5 Status of Water Quality

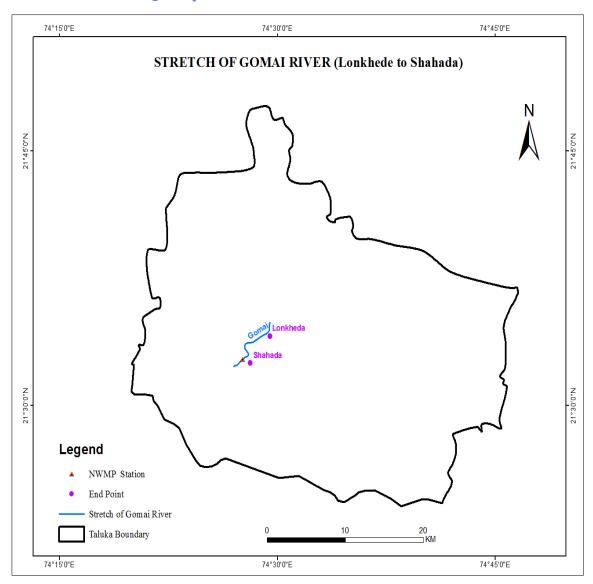


Figure 3 Map Showing NWMP Station across the stretch of Gomai River

Water quality of River Gomai is assessed at one location. It is observed that Dissolved Oxygen range between 4.1-6.9 mg/1 putting together data of three years (2016-2018) which is not meeting the criteria limit of at least 4 mg/l. The Bio-chemical Oxygen Demand (BOD) varies between 2.5-7.5 mg/1 for similar years which is exceeding the desired level of 3 mg/l. The Chemical Oxygen Demand (COD) values ranged between 12.0-36.0 mg/l indicating low level of industrial pollution. The Faecal and Total Coliform numbers respectively for the years referred are in the range of 2-170 MPN/100ml and 140-500 MPN/100ml indicating significant contribution of untreated sewage. The details of parameter specific concentration are provided in the table below:

**Table 3 Water Quality for Gomai River** 

Month	Year	pН	DO (mg/L)	BOD (mg/L)	FC MPN /100ml	TC MPN /100ml	Water Quality
January	2017						
January	2018						
February	2017						
reditialy	2018						
March	2017						
March	2018						
A pril	2017						
April	2018						
Mov	2017						
May	2018						
June	2017						
Julie	2018						
July	2017	8.25	4	6.0	7	500	Non Complying
July	2018						
August	2017	7.76	5.8	3.0	11	140	Complying
August	2018						
Cantambar	2017						
September	2018						
October	2017						
October	2018						
November	2017						
November	2018						
December	2017						
December	2018						

It is observed from the above analysis that the maximum BOD value recorded during August 2017 complies with the bathing standards of 3mg/l, whereas the maximum BOD value recorded during July 2017 does not comply with the bathing standards. This may be due to non-availability of the dilution water at disposal location in the river bed. The necessary dilution will be achieved by way of discharging necessary water quantum required to maintain e-flow from dam in a periodical manner. The usual water cycle of the release of water is mostly for irrigation and domestic purposes from interval of 21 days to 45days. The continuous e-flow will be achieved subject to availability of the water in the dam.

#### 1.6 Status of Ground Water Quality

Maharashtra Pollution Control Board (MPCB) regularly monitors the water quality across 250 Water Quality Monitoring Stations (WQMS) for both surface (155 on rivers, 34 on sea/creeks, 10 on drains, 1 dam) and ground water (24Borewells, 24Dugwell, 1 Handpumps, 1 Tubewell) under two programs of NWMP (National Water Monitoring Programme) project titled GEMS (Global Environment Monitoring System) and MINARS (Monitoring of Indian National Aquatic Resources). Surface water samples are monitored every month whereas the ground water samples are monitored every six months.

#### **WOI** for ground water

MPCB monitors ground water quality once in six months. Based on the stringency of the parameters and its relative importance in the overall quality of water for drinking purposes each parameter has been assigned specific weightage by CPCB. These weights indicate the relative harmfulness when present in water. Nine parameters (pH, Total Hardness, Calcium Hardness, Magnesium Hardness, Chloride, Total Dissolved Solids, Fluoride, Nitrate, Sulphate) are considered for calculating Water Quality Index of ground water.

	Water Quality Index - Ground Water				
WQI	Water Quality	Colour Code			
<50	Excellent				
50-100	Good Water				
100-200	Poor Water				
200-300	Very Poor Water				
>300	Water Unsuitable for drinking				

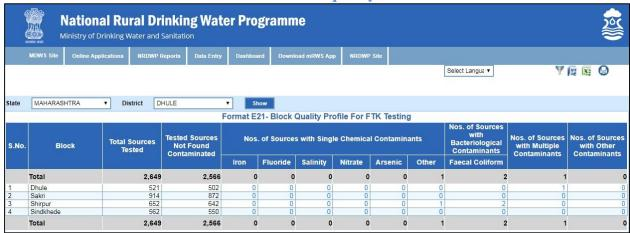
Table 4 Water Quality Index for 156 locations (surface water & ground water) during January - 2019

WQI Category	WQI	Number of WQI va	lues in different category
		No. of WQI	% of WQI
Good to Excellent	63-100	98	73.68
Medium to Good	50-63	12	9.02
Bad	38-50	9	6.77
Bad to Very Bad	38 and less	14	10.53
Total WQI values		133	100

## **Summary:**

- 1. 110 WQI values or 82.70 % values are in category of Good to Excellent and Medium to Good.
- 2. 9 WQI values or 6.77 % are in category of Bad.
- 3. 14 WQI values or 10.53 % are in category of Bad to Very Bad.

**Table 5 Ground water quality in Dhule District** 



#### 1.7 Status of Industrial Effluent Generation and Treatment

Maharashtra is one of the most highly industrialized states in India. With a rise in industrial estates in the State, areas like Mumbai, Thane, Navi Mumbai, Kalyan, Nashik, Pune and Pimpri-Chinchwad that have a large number of pollution-prone industries are facing chronic industrial pollution. In order to maintain a safe distance between industrial units and rivers to avoid discharge of effluent into water bodies, the State has its policy which also states that no industry will be allowed to establish along a river bank. Industries are being encouraged to recycle and reuse waste. Following are the details of the industries near the polluted stretch of River Gomai.

**Table 6 Particulars of Industries situated in Dhule District** 

	Table o Particulars o	f Industries situated in Dhule District
Sr No	Particulars	Remarks
1	Particulars of Industries in Dhule District	There are no large/medium scale polluting industries along the river stretch.  Dhule District: Total no. of industries in red category: 218 Total no. of industries in orange category: 222
2	No. of Directions issued to Industries	-
3	Total water consumption and total industrial effluent generation	-
4	No. of industries having captive ETPs and their treatment capacity in MLD	-
5	No. of CETPs existing in the catchment of the polluted river stretch and the treatment capacity	No CETP
6	No. of Industries that are members of the CETPs	-
7	Gaps in treatment of industrial effluent	-
8	OCEMS installation Status by Industries	-
9	Status of Hazardous Waste Generation and Treatment	• Dhule District: Hazardous waste generated during the year 2017-18: 460.47 MT Quantity of HW recycled: 101.1 MT Quantity of HW disposed in secured landfill: 356.5 MT Quantity of HW disposed through incinerator: 2.87 MT

To monitor compliance of Consent conditions, performance of ETP, ECS and other measures, the Board officials inspect industries regularly. There are 489 industries identified under "Highly Polluting Industries". Table 5.33 shows region-wise details of these highly polluting industries.

Table 7 Highly Polluting Industries as on 31/3/2018.

Table 7 Highly Polluting Industries as on 31/3/2018.													
Industr y	Amr avat i	Auran gabad	Chandr apur	Kalya n	Kolhapu r	Mumb ai	Nagpu r	Nashi k	Navi Mumb ai	Pun e	Raiga d	Than e	Gran d Total
Cement	-	-	5	-	1	ı	1	-	ı	-	-	-	7
Distiller y	1	15		-	17	-	1	22	-	36	-	-	92
Dyes and Dye- intermed iates	-	ı	2	3	2	ı	1	-	1	-	7	2	18
Fertilize r	1	2	-	-	-	1	1	4	-	1	3	-	13
Integrate d Iron and Steel	-	-	1	-	1	-	4	-	-	1	2	-	9
Oil Refinery	-	-	-	-	-	2	-	-	-	-	-	-	2
Pesticid e	-	-	-	1	5	-	-	1	3	-	3	3	16
Pharmac euticals	-	13	-	12	4	1	-	2	15	9	14	23	92
Pulp & Paper	-	-	1	-	-	-	-	-	-	1	-	-	2
Sugar	1	55	2	-	41	-	5	35	-	63	-	-	202
Tannery		1	-	-	-	-		-	-	-	-	-	1
Thermal Power Plant	2	1	7	-	2	1	12	3	-	-	-	1	29
Petro- chemica	-	-	-	-	-	-	-	-	1	-	5	-	6
Grand Total	5	87	18	16	73	4	25	67	20	111	34	29	489

#### 1.8 Waste Management

#### 1.8.1 Solid Waste Management

In the state of Maharashtra there are total 271 local bodies, comprising of 27 Municipal Corporations, 16- 'A' Class Municipal Council, 54- 'B' Class Municipal Council, 154- 'C' Class

Municipal Council, 14- Nagar Panchayat, 06-Cantonment Board generating about 22897.83 MT of municipal solid waste every day, of which the Contribution in terms of percentage by the corporation is 84.72 %, by A class council is 4.25 %, by B class council is 5.04 %, by C Class Council is 5.07 % and by Others is 0.96 %. The overall percentage of treatment is 34.70 % i.e. 7945.544 MT/day quantity is treated and the remaining is disposed in an unscientific manner. Out of 27 Municipal corporations, 24 Corporations have obtained Authorization from MPCB for 22 Nos of approved sites having processing & disposal facilities and same are in operations. 109 Nos. of Municipal Councils having partially processing & disposal facilities.

Total generation of MSW from Shahada is about 10 MT/day. All MSW generated is disposed by dumping without treatment.

#### 1.8.2 Bio-medical waste Management

Total Bio-medical waste generation in Dhule district is 485 kg/day. All waste is collected, transported and treated at CBMWTSDF located Dhodishivar, Damane, Dist. Dhule. The CBMWTSDF has installed capacity of Incinerator 50 Kg/Hr and Autoclave with installed capacity of 60 litre/cycle.

#### 1.8.3 E-Waste management

- Maharashtra Pollution Control Board awarded work order to M/s. IRG Systems South Asia Pvt. Ltd. to carry out inventorisation of E-Waste generation in the State of Maharashtra.
- Interim inventorisation report is submitted to MPCB and final report will be ready within one month.
- As per the Interim inventory report submitted to MPCB, the E-Waste generation for the year 2015 is approx. 6,46,509 MT.

#### • Number of authorized dismantlers/ recyclers in the state of Maharashtra

Present Status of E-Waste dismantling and recycling capacity					
1	E-Waste Dismantlers 70				
2	E-waste Recyclers	08	77525 MTA		
	Total	78			

- E-Waste Treated (Recycled/Dismantled)
  - o Year 2015-16 : 4041.72 MT
  - o Year 2016-17 : 6720.69 MT
  - o Year 2017-18: 7031.5 MT
- CPCB has approved EPR of 261 producers for Maharashtra. The list of the producers is enclosed here.

• Annual report for the year 2017-18 is submitted.

#### **Action Taken by MPCB**

- MPCB is undertaking regular monitoring of EPR Authorization conditions and regular inspection of the collection points/ centers mentioned in EPR Plan.
- MPCB has issued Directions u/s 5 of the Environment (Protection) Act, 1986 read with E-waste (Management) Rules, 2016 to all Municipal Corporations in Maharashtra on 06/12/2018 for provision of collection centres.
- Co-ordination with Various State Government Departments
- Co-ordination with Urban Local Bodies (Municipal Committee /Council /Corporation).
- Awareness through Public Notice

#### **Constraints:**

- Channelization E-waste from informal sector to formal sector.
- Awareness about impact of E-waste on Environment and Rules of E-waste is required.
- Authorized collections and Segregation centers are required to be established by Local Bodies.

#### 1.8.4 Hazardous Waste Management

The state of Maharashtra has four Common Hazardous Waste Treatment, Storage and Disposal Facilities. These facilities are located at MIDC Taloja, Trans-Thane Creek Industrial Area, MIDC Ranjangaon, Pune and MIDC Butibori, Nagpur. These facilities collectively handle 340,847 MT of Hazardous waste per annum.

There are 29 Hazardous waste generating industries in Dhule district. These industries generated about 788.02 MT of Hazardous waste in year 2017-18. These industries generated about 460.47 MT of Hazardous waste in the year 2017-18. The HW from Dhule is scientifically disposed through CHWTSDF at Maharashtra Enviro Power Ltd., MIDC Ranjangaon, Dist. Pune having capacity – Landfill –60,000 MT/A and Incinerable – 3 TPH.

Out of the 460.47 MT generation in 2017-18, 356.5 MT was Landfillable, 2.87 MT was Incinerable and 101.1 MT was Recyclable.

**Table 8 Status of Waste Management in Dhule** 

Sr. No	Particular	Remarks
No	Parucular	Kemarks

1	Total MSW Generation	Shahada: Total generation of MSW: 20 MT/day		
2	Existing MSW treatment and disposal facilities	All MSW disposed through dumping without treatment.		
3	Bio-medical waste Management	Dhule district: Hospitals are joined to CBMWTSDF-PASCCO Environmental Solution ltd. Total generation: 485 kg/day Total collection and treatment: 485 kg/day		
4	E-Waste management	E-waste generated by industries is sent to MPCB authorized E-waste reprocessor.		
5	Hazardous Waste Management	<ul> <li>There are 29 Hazardous waste generating industries in Dhule. These industries generated about 460.47 MT of Hazardous waste in year 2017-18.</li> <li>The HW from Dhule district is scientifically disposed through CHWTSDF - Maharashtra Enviro Power Ltd., MIDC Ranjangaon, Dist. Pune</li> <li>CHWTSDF capacity - Landfill - 60,000 MT/A Incineration - 3 TPH</li> </ul>		

# 1.9 Dream Project of Government of Maharashtra (GOM), Namami Chandrabhaga

GOM, has announced Namami Chandrabhaga Abhiyan on 18/03/2016 in the Budgetary Assembly Session of 2016-17. Namami Chandrabhaga is an initiative taken to revive and rejuvenate the river Chandrabhaga and to restore its historic glory. Considering the religious, social and economic importance of the river Chandrabhaga, the Government of Maharashtra has decided to prepare a comprehensive plan for cleaning of the river on the lines of 'Namami Gange'. Hon'ble Finance Minister, GOM, directed to issue the GR about finalization of working System of the Abhiyan, vide letter dt. 07/04/2016. The aim of the Namami Chandrabhaga Abhiyan is to make the Chandrabhaga river pollution free and conserve its purity and sanctity up to year 2022 and others are as mentioned below:

- To maintain the permanent minimum continuous flow of water in the river bed.
- To construct weirs in the river bed for maintaining water level.
- ➤ To maintain & keep minimum environmental flow of water.
- ➤ To make available sufficient public bathrooms & toilets as well as mobile bio-toilets to the public during Pandharpur yatras.
- ➤ To install STP's for treatment of domestic wastes and scientific disposal facilities for solid waste generated from the villages & cities located on the bank of Chandrabhaga river.

- > To carry out the beautification & forestation of river banks.
- ➤ To make reuse/recycle of treated industrial water generated from the industries and industrial estates located in the catchment area of Chandrabhaga river.
- As per the local need to work for public participation and development of pilgrimage area.

#### "Namami Chandrabhaga Pradhikaran"

Established under the Chairmanship of Hon'ble Chief Minister, GoM & Co-Chairmanship of Hon'ble Finance Minister, GoM, having Divisional Commissioner, Pune as Member Secretary.

#### "High Power Committee"

Established under the Chairmanship of Hon'ble Chief Secretary, GoM of Maharashtra having Divisional Commissioner, Pune as Member Secretary.

In this context, the Government has identified CSIR National Environmental Engineering Research Institute (CSIR-NEERI) as 'Nodal Technical Expert Agency' the project. Bhima river originates in Bhimashankar in Pune district. But when it reaches Pandharpur, it appears like a crescent moon, thus deriving the name Chandrabhaga. It flows in a 370-km stretch between Pune and Solapur districts. CSIR-NEERI was already involved by the Maharashtra Government to provide technological solutions for sanitation and sewage treatment at important cities and pilgrim centers like Nashik and Pandharpur. Furthermore, is retained CSIR-NEERI for technological interventions during the execution of the Project 'Namami Chandrabhaga'. The Maharashtra Government intends to cleanse and make the holy river Chandrabhaga pollution free by the year 2022.

Similarly, on the line of Namami Chandrabhaga Maharashtra Government is in process of undertaking various projects for clean-up of other rivers in the State.

## 1.10 Involvement of Civil Society/Creation of awareness

For sustainable development it is necessary to promote and create environmental awareness among communities, businesses and governments. Therefore the Board organizes various environmental awareness programs across the State of Maharashtra. During the year 2017-18 the following programs on environmental awareness were conducted by the Board.

Month	1	Subject	Details
22nd	April	World Earth Day	Public awareness messages published in leading newspapers
2017			namely Dainik Samna, Sakaal, Divya Marathi, Loksatta, Indian
			Express, Lokmat, Maharashtra Times of India, DNS,
			Hindustan Times and Midday on the occasion of World Earth
			Day.
5th	June	World Environment	The main event was organized at the Yashwantrao Chavan
2017		Day celebration	Auditorium, Mumbai on 5th June, 2017 on occasion of World
			Environment Day. Hon'ble Chief Minister of Maharashtra,
			Shri Devendra Fadnavis, Hon'ble Minister of Environment,
			Shri Ramdas Kadam and Member Secretary of MPCB, Dr. P.
			Anbalagan attended this event. During this event, award
			ceremony for Vasundhara Award competition organized for
			industries, municipal corporations and CETPs was carried out.
			On the occasion of World Environment Day, Vasundhara Short
			Film Competition based on the environment was announced by
			Hon'ble Chief Minister of Maharashtra at the main event. This
			competition will be organized for professionals as well as
			amateurs.
			During this event, the award ceremony for Photothon 2017
			took place. This ceremony was presented by Member Secretary
			of MPCB, Dr. P. Anbalagan. Villages which had participated in the water conservation activity 'Jalsanvardhan Panchayat –
			Ek Lok Chalwal' organized by Maharashtra Pollution Control
			Board, Vanrai Pune and Zee 24 Taas were awarded at the
			hands of Hon'ble Chief Minister of Maharashtra for their
			exceptional performance. During this event, a short film
			festival related to the environment was organized for three
			days at Yashwantrao Chavan Centre, Mumbai with assistance
			from Enviro-Vigil and as a joint effort by MPCB and
			Environment Department, Government of Maharashtra. A
			large number of environmentalists attended this festival. At
			this time, discussion sessions with directors, producers,
			environment experts and analysts were also organized.
			r



Hon'ble Shri Devendra Fadnavis, Chief Minister, GoM lighting the lamp during inauguration of the World Environment Day program held at Y. B. Chavan Auditorium, Mumbai on 5th June 2017. Hon'ble Shri Ramdasji Kadam, Minister for Environment, GoM, Shri Sumit Mallik (IAS), Chief Secretary, GoM and Dr. P. Anbalagan (IAS), Member Secretary graced the occasion with their august presence.



On the eve of World Environment Day on 5th June 2017, Hon'ble Shri Devendra Fadnavis, Chief Minister, GoM giving away Vasundhara Awards to the entrepreneurs who have introduced best environment-friendly practices in their industry, at Y. B. Chavan Auditorium, Mumbai.

5th	Luna	World	Environment	On the occasion of World Environment Day (5th June, 2017)
Jui	June	WOIIu	Environment	On the occasion of world Environment Day (5th June, 2017)
2017		Day		public awareness messages were published in Maharashtra
				Times, Time of India, Loksatta, Indian Express, DNA,
				Hindustan Times, Midday (Gujarati, Urdu and English),

5th 2017	June	World Environmen Day	Lokmat, Dainik Sakaal, Samna, Divya Marathi and in other leading newspapers. Information about various control measures adopted for pollution control was published in this section on behalf of MPCB.  On the occasion of World Environment Day (5th June, 2017) public awareness programs related to the environment, canvas paintings with messages about the environment, brainstorming
			on public awareness and various other activities were organized by We Love India on 5th June, 2017 at Bandra. Famous movie artists, sportspersons and Hon'ble Environment Minister for State were present during these activities.
4th 2017	July	'Paryavaranachi Vaari Pandharichya Daari'	An environmental public awareness campaign namely



Hon'ble Shri Devendra Fadnavis, Chief Minister addressing pilgrims on the eve of environment public awareness campaign at Pandharpur on 4th July 2017, in the presence of Dr. P. Anbalagan (IAS), Member Secretary, GoM.

August 2017	92.7 Big FM Big Green Ganesha	The Big Green Ganesha activity was co-organized by 92.7 Big FM and MPCB in the city of Mumbai. During this activity, the Big Green Ganesha van encouraged citizens at various locations to celebrate an eco-friendly Ganesh festival and to donate newspaper scrap for the even. During Ganesh festival a special studio was set up at Lalbaghcha Raja in Mumbai city
		for 10 days. At this time, Hon'ble Chief Minister of Maharashtra, Hon'ble Minister for Environment, Hon'ble State Minister for Environment and film celebrities spread messages for public awareness.
August 2017	Zee 24 Taas Eco- Friendly Household Ganesh Festival Competition	The Household Eco-friendly Ganesh Festival Competition was organized at the state level as a joint venture by MPCB and Zee 24 Taas. This competition has a large number of participants. Citizens celebrating household in a unique way had participated in this competition from all over the state. Response to this competition has been increasing over the years.
August 2017	ABP Maza Eco- Friendly Ganesh Festival Competition	A special public awareness campaign regarding celebrating an eco-friendly Ganesh festival in housing societies in major cities in the State was organized by MPCB and ABP Maza, a news channel. News about eco-friendly Ganesh festival celebrated in housing societies at cities such as Mumbai, Pune, Nashik and Nagpur was broadcast through the channel. Special programs on eco-friendly Ganesh festival celebrations at housing societies were also broadcast on the ABP Maza television channel. Well-known celebrities from Marathi film industry, Sayali Sanjeev and Rushi Saxema advertised the competition organized for celebrating an eco-friendly Ganesh festival through promos. Winners in this competition were awarded certificates by MPCB and Prasad. Public relations

		officer of MPCB was present at this time. These celebrities visited MPCB's Mantralaya. Special news regarding the event
		was broadcast by ABP Maza television channel.
August 2017	Household Eco- Friendly Ganesh Festival Competition 2017 organized by Loksatta and MPCB.	Eco-friendly household Ganesh festival decoration competition was organized jointly by MPCB and Loksatta at 6 divisions of Loksatta newspaper at Mumbai, Pune, Nashik, Nagpur, Ahmednagar and Aurangabad. More than 2000 people competed in this event. Prize distribution of this competition took place at Yashwantrao Chavan Pratishthan at the hands of Hon'ble Minister for Environment, Shri Ramdas Kadam, State Minister for Environment, Shri Pravin Pote-Patil and Member Secretary of MPCB, Dr. P. Anbalagan. A special column regarding this event was published in all editions of Loksatta newspaper.
August 2017	Eco-Friendly Ganesh Festival UFO Digital Movies financial assistance.	Public awareness messages by celebrities from Marathi and Hindi film industry were publicized at 205 digital theatres by UFO Digital Movies for two weeks to promote an eco-friendly Ganesh festival.
August 2017	Financial assistance for DNA Eco Ganesha public awareness campaign organized by DNA and MPCB.	To celebrate an environment friendly Ganesh festival, eco- friendly Ganesh idols based on the five natural elements were installed in selected malls in Mumbai city on behalf of the MPCB and DNA. MPCB played the role of co-convener in this campaign organized by DNA. Prominent celebrities from the Hindi film industry participated in this campaign.
August 2017	Financial assistance for public awareness activity, Times Green Ganesha.	Eco-Green Ganesha competition was organized jointly by Environment Department of MPCB, Government of Maharashtra and Times of India group for public Ganesh festival organizations and housing societies in Mumbai and Pune. During this campaign, public awareness activities were conducted in various malls, movie theatres and colleges. Eco-friendly Ganesh festival workshops were conducted for school students. Various activities and cleanliness campaigns were conducted by college students for the eco-friendly Ganesh ambassador during Ganesh idol immersion at Girgaon Chowpati, Juhu beach and Versova beach at Mumbai. This campaign was launched by popular actor, Vidyut Jammwal and Hollywood Director, Chuck Russel at Lala Lajpat Rai College. A special film for public awareness had been created by Times group for this campaign. A dedicated column for this campaign was published for 10 consecutive days in the newspaper, Times of India.
August 2017	Eco-Ganesha Public awareness campaign organized by Dainik Samna and MPCB.	Eco-friendly public Ganesh festival was organized at Mumbai, Pune and Aurangabad with assistance from the newspaper, Dainik Samna. The prize distribution event was conducted in the presence of Hon'ble Minister for Environment, Shri Ramdasbhai Kadam and Member Secretary, MPCB, Dr. P.



Hon'ble Shri Ramdasji Kadam, Minister for Environment, GoM giving away prizes to the participants on the eve of Eco-friendly Ganesha Public awareness campaign in the presence of Dr. P. Anbalagan (IAS), Member Secretary, MPCB

	WII CD						
August	Public awareness	Public awareness message of 'Celebrate a pollution-free					
2017	messages about eco-	Diwali' by Hon'ble Chief Minister, Hon'ble Minister for					
	friendly Ganesh	Environment and Hon'ble State Minister for Environment were					
	festival displayed on	displayed on bus stops in Mumbai city for a period of 15 days.					
	Times OOH BEST						
	bus stop shelters.						
August	Eco-friendly Dahi	Eco Friendly Dahi Handi Festival 2017 was organized in					
2017	Handi 2017.	association with IDEAL Book Company and MPCB. In this					
		program, anti-noise pollution awareness rally was organized by					
		famous Marathi film industry celebrities on the Open Deck					
		Bus Service of Best Transport Service. Notable film and TV					
		celebrities were present at this rally. On the eve of Dahi Handi,					
		this rally was organized in the presence of street-play					
		celebrities in Dadar, Lalbagh area. Eco-friendly Dahi Handi					
		was smashed in the presence of young celebrities from Zee TV					
		and ETV. At the time, in front of Chhabildas High School in					
		Dadar, the noise-free eco-friendly Dahi Handi was smashed					
		along with celebrities from the film and theatre industry.					
		Public Relations Officer, MPCB was present during this event.					



Anti-noise pollution awareness rally on the eve of Dahi-handi (Gopalkala) festival was organized with participation of famous Marathi film industry celebrities on the Open Deck Bus Service of Best Transport Service in the month of August 2017.



Anti-noise pollution awareness rally on the eve of Dahi-handi (Gopalkala) festival was organized with participation of famous Marathi film industry celebrities on the Open Deck Bus Service of Best Transport Service in the month of August 2017.

		8					
October	Public Awareness	A public awareness message saying 'Celebrate a pollution-free					
2017	message for Diwali	Diwali' by celebrities from the film industry was broadcast by					
	on television.	the television channels Zee 24 Taas, ABP Maza, IBN Lokmat,					
		Star Pravah, Mi Marathi, TV9 Maharashtra, Saam TV, Ja					
		Maharashtra and Maharashtra One.					
October	Public Awareness	A public awareness message saying 'Celebrate a pollution-free					
2017	message for Diwali	Diwali' was broadcast on leading FM Radio channels in the					
	on FM radio.	State.					
October	Diwali Bus Stop	A public awareness message saying 'Celebrate a pollution-free					
2017	messages in Mumbai,	Diwali' by Hon'ble Chief Minister of Maharashtra, Hon'ble					

	Pune and Nagpur.	Minister for Environment and Hon'ble State Minister for Environment were displayed on bus stops in the cities of Mumbai, Nagpur and Pune for a period of 15 days.						
October	Pollution-free Diwali	Pollution-free Diwali Resolution Campaign Pledge 2017 was						
2017	Resolution Campaign Pledge 2017.							
		about this event was published in leading newspapers in the						
Marc 2018	Eco-Friendly Holi.	From the last few years, the widespread public awareness campaigns organized by Maharashtra Pollution Control Board to promote the celebration of an eco-friendly Holi have been receiving an increasing response. This year on behalf of the MPCB, eco-friendly colours were distributed for free to employees and officers from MPCB, Hon'ble Ministers from Mantralaya, Hon'ble Secretaries, Hon'ble Chairman, Hon'ble Speaker and Members of Legislative Assembly and Legislative Councils. Messages to promote the celebration of an eco-friendly Holi were broadcast on television and radio channels.						

# 1.11 Greenery Development Plan of Forest Department, Government of Maharashtra

Government of Maharashtra has been instrumental in increasing tree and forest cover all over the State. GOM through its Forest Department has announced The Plantation Program in 2016 with the aim of planting 2Crore trees on 1st July 2016 was a resounding success with the final total reported figure of 2.82Crore saplings planted on a single day. After the successful implementation of 2Crore plantation program on 1st July, 20 16, the Government of Maharashtra has designed the 50Crore plantation program for 3 consecutive years viz. 4Crore, 13Crore and 33Crore for 2017, 2018 and 2019 respectively. 10% Bamboo, mangrove and medicinal plantation is also incorporated in this plantation drive.

In the Second Phase, though the target was of 4Crore plantation from 1<sup>st</sup> to 7<sup>th</sup> July, 2017, actually 5.43Crore seedlings were planted due to overwhelming response of Government employees and people at large. These saplings programs are driven with the involvement of 33 Government Departments along with Students of Schools and Colleges, NSS, NCC, CSR, NGOs, Railways, National Highways, Defense, NABARD and other stakeholders of Society.

"Limca Book of World Records" has taken cognizance of these remarkable achievements of Forest Department relating to plantation in 2016 and 2017 and felicitated with certificates. Thus Maharashtra is the first State in India who acquired the place three years consequently in "Limca Book of Records".

In the Third Phase, against the target of 13Crore plantation in 2018 between the period from 1<sup>st</sup> to 31<sup>st</sup> July 2018 we could plant 15.88Crore trees, again exceeding the said target. The response of the public was overwhelming.

GoM continued this good work for the protection, enrichment and secure environment through various Schemes and Programs. In the Fourth Phase, the year 2019 represents the most significant and important step in completing this Mission of 50 crore plantation. In this year it was intended to plant 33Crore saplings throughout Maharashtra. Preparation and Planning for the success of this year's target have been initiated from 3rd August, 2018 i.e. immediately after completion of 13Crore Plantation Program. Forest Officials along with Revenue machinery and all administrative departments are working extremely hard with the active support of all sections of the society. The details of this 2 Crore, 4Crore, 13Crore & 33Crore plantation program are attached as Annexure I, II, III & IV respectively.

In an attempt to boost conservation and protection of forests and wild life in Maharashtra, the State Forest Department has launched a drive aimed at roping in citizens to help the department their massive 50Crore plantation drive. A dedicated website in trees greenarmy.mahaforest.gov.in has been developed for registration of individuals and organizations as member of Green Army. I am happy to say that up-till now around 60 lakh members have been registered and we hope we could cross the 1Crore membership in near Future.

For maintaining the transparency, accountability and credibility, all the data relating to site selection for plantation with Geo-Tagging, development of Nurseries, digging of pits, availability of manpower, actual plantation and survival of the trees planted etc. is uploaded on the Digital Platform of Forest Department so that people can access the data at any given point of time. This has helped to build confidence amongst the people and their ever increasing participation in the plantation programme.

For the registration of plantation by the individuals, private NGOs and other stakeholders of society the mobile application called "My Plants" has been developed. Similarly, the programs like "Saplings at the Door Step", "Digital visibility on social media", "publicity campaign" are being implemented for greater public participation.

In Marathwada region of the State having low forest cover, a dedicated "Eco-Battalion" has been established at Aurangabad for tree plantation and its protection under the Defense Ministry of GIO considering establishing two more companies of this force at Beed & Latur.

The Forest Department is trying it's level its level best to increase the Forest and Tree cover in the State by various innovative ideas by involvement of people in the plantation & its protection especially on Non-Forest areas as forest area is limited. Massive tree plantation program in urban & rural areas under the scheme "Nurturing Trees is Worshiping Nature" has been launched by the Govt. in line with Ranmala Village in Khed Taluka of Pune District.

The Tree based Agriculture under Mahatma Gandhi National rural Employment Guarantee Scheme (MG-NREGS) Kanya Van Samruddhi Yojana, Bhausaheb Phundkar Horticulture Plantation Programme in co-ordination with Agriculture Department, Sericulture Plantation in coordination with Textile Department, Riverside Plantation are some of scheme initiated for increasing green cover in the Non-Forest areas.

- > Status report on Forest for 2017 at all India level has been published by "Forest survey of India" in February 2018 vis-a-vis status of forest & related sectors in 2015. As far as Maharashtra is concerned the findings are as follows:
- > Tree cover on non-forest area has increased by 273Km.sq Maharashtra is a leading state
- Mangrove cover has increased by 82Km.sq Maharashtra is a leading state
- ➤ Water bodies in forest areas has gone up by 432 km.sq Maharashtra is having higher rank
- ➤ Increase in the bamboo plantation area by 4462 km.sq Eventually Maharashtra is placed highest in the country

# 1.12 Plan for Restoration of Water Quality

# **Table 9 Time Bound Action Plan for Gomai River**

C		A con on /	Ermostad	
Sr. No.	Target/Action Plan Expected	Agency / Organization	Expected Duration for	
110.		Organization	Implementation	
1	Provide STP for treatment of sewage generation from cities and villages along the river to avoid contamination of River	Shahada Municipal Council	2 Years	
2	Provide Effective MSW treatment Facility in the villages/towns located on the bank of river to avoid contamination of River	Concern Grampanchayat and Zilha Parishad	1.5 Years	
3	To stop bathing in river water & open defectaion at bank of river. Also, proper disposal of human excreta and sewage.	Local Body & Police Department.	4-5 Months	
4	Organize awareness programs about environment pollution	Shahada Municipal Council	1 Month	
5	Common toilets should be constructed in all areas to be covered. Stop open deification and awareness program should be conducted in these areas	Shahada Municipal Council	3 Months	
6	Regular cleaning of river bed and regular flow monitoring should be initiated.	Local Body & Irrigation Department.	Continuous	
7	To prevent growth of Algae/Eicchornia in river bed by installation of floating rafters and screen bars.	Local Body & Irrigation Department.	Continuous	

#### 1.13 Proposed plans for maintaining e-flow

River flows only in Monsoon season & whenever dam water is released. The amount of water released from dam is such that it will not over flow from next weir at the downstream.

#### **Recommendations:**

- 1. All domestic sewage should be properly treated and its entry into river water should be prevented. The treatment can be carried out as follows:
  - a. For small villages (population less than 1000) root zone technology, phytoremediation techniques
  - b. For small villages or municipal councils (Population 1000 to 10000) underground drainage system (100%) can be developed.
  - c. For towns and cities (Population more than 10000) underground drainage system (100%) can be developed.
- 2. The river has several non-point injections of domestic sewage flowing from the cities which is the major cause of river pollution. In order to avoid this, it is important to formulate strict regulations and monitoring to ensure the river does not get polluted due to man-made activities.
- 3. Non-point source discharges in river should be stopped. These flows can be treated before they join the river through in-situ treatment methods.
- 4. Activities such as washing clothes, bathing, and immersing organic materials for religious rituals must be discouraged.
- 5. Solid waste management for each village must have regular collection, segregation of wastes, recycling of reusable materials and composting of biodegradable wastes must take place. Proper allotment of land for such important activities should be undertaken with priority.
- 6. Segregation of solid wastes (Dry waste & Wet waste) at source is a very crucial step for efficient management of MSW.
- 7. Agricultural runoff
  - a. Care should be taken to restrict the entry of banned chemical pesticides on the market.
  - b. Agriculture department and MPCB should take necessary actions to control the use of chemicals in the fields.
  - c. Awareness should be created among the farmers on the use of chemicals in the fields
- 8. The villages must have an improvised septic tank for primary treatment of wastewater/sewage generated at source before it overflows to join any of the designed treatment units.
- 9. Villages should be provided with proper sanitation system through provision of toilets and septic tank along with wastewater treatment systems and the households should be provided with modified designs of septic tanks.
- 10. Wherever it is difficult to lay sewer lines, decentralized wastewater treatment should be implemented. The treated wastewater can be reused for irrigation purposes. Phytorid is one

- such system that does not require electricity or pumping for treating sewage to optimal standards
- 11. Provision of sewer network ensuring 100% collection of wastewater and adequate treatment facilities in time bound manner.
- 12. Installation of online monitoring system for water quality & GIS platform for creating & maintaining database.
- 13. Awareness programs should be conducted on a regular basis to create awareness among the people highlighting importance of health, sanitation, and cleanliness.

**Table 10 Timelines for Implementation of Restoration Plan** 

Activities/Year	2017	2018	2019	2020	2021	2022
Reconnaissance Survey						
Water Quality Sampling						
Preparation of Action Plan						
Propose and Execution (Setting up of STPs & MSWM system)						
Augmentation of River Flow if any and restoration of water quality						